





# KS1100CS WALL AND CEILING PANEL SYSTEM FM APPROVED CONSTRUCTION DETAILS

Dwg. Title		Scale
Cover Page		NTS
Application	Dwg. No.	Rev.
Controlled Environments	CS PF 00	В





Controlled Environments (KS1100 CS) - Drawing Register					
DATE	DW G TITLE	DRAW N BY	CHECKED BY	DRG_REF	REV
24.09.12	SHEET LIST	GKM	МТ	C S _ P F _ 0 1	В
24.09.12	TYPICAL SECTION THROUGH AN ENERGY EFFICIENT COLD STORE	GKM	МТ	CS_PF_02	В
24.09.12	PARTITION TO CEILING/WALL JOINT	GKM	МТ	CS_PF_03	В
24.09.12	PARTITION TO WALL TO FLOOR JOINT - INSULATED FLOOR	GKM	МТ	CS_PF_04	В
24.09.12	WALL TO CEILING JOINT	GKM	МТ	CS_PF_05	В
24.09.12	WALL TO INSULATED FLOOR JOINT	GKM	МТ	CS_PF_06	В
24.09.12	WALL TO NON-INSULATED FLOOR JOINT	GKM	МТ	CS_PF_07	В
24.09.12	WALL TO INSULATED FLOOR JOINT	GKM	МТ	CS_PF_08	В
24.09.12	END CEILING SUSPENSION	GKM	МТ	CS_PF_09	В
24.09.12	INTERMEDIATE CEILING SUSPENSION	GKM	МТ	CS_PF_10	В
24.09.12	C E IL IN G SUSPENSION	GKM	МТ	C S _ P F _ 1 1	В
24.09.12	INTERMEDIATE SUPPORT DETAIL FOR EXTERNAL WALLS	GKM	МТ	C S _ P F _ 1 2	В
24.09.12	WALL TO WALL JOINT - PLAN SECTION	GKM	МТ	CS_PF_13	В
24.09.12	PARTITION WALL TO NON-INSULATED FLOOR JOINT	GKM	МТ	CS_PF_14	В
24.09.12	DUAL TEMPERATURE CEILING - DETAIL A	GKM	МТ	CS_PF_15	В
24.09.12	DUAL TEMPERATURE CEILING - DETAIL B	GKM	МТ	CS_PF_16	В
24.09.12	WALL TO INSULATED FLOOR JOINT - ALTERNATIVE B	GKM	МТ	CS_PF_17	В
24.09.12	PARTITION TO WALL/CEILING JOINT	GKM	МТ	CS_PF_18	В
24.09.12	CEILING SUSPENSION - OPTION 1	GKM	МТ	CS_PF_19	В
24.09.12	CEILING SUSPENSION - OPTION 2	GKM	МТ	C S _ P F _ 20	В
24.09.12	JOINT ASSEMBLY DETAIL	GKM	МТ	CS_PF_21	В

Dwg. Title		Scale
Sheet List		NTS
Application	Dwg. No.	Rev.
Controlled Environments	CS PF 01	В

These construction drawings are the property of Kingspan Insulated Panels Pty. Ltd. and may not be reproduced in anyway without written consent from Kingspan.



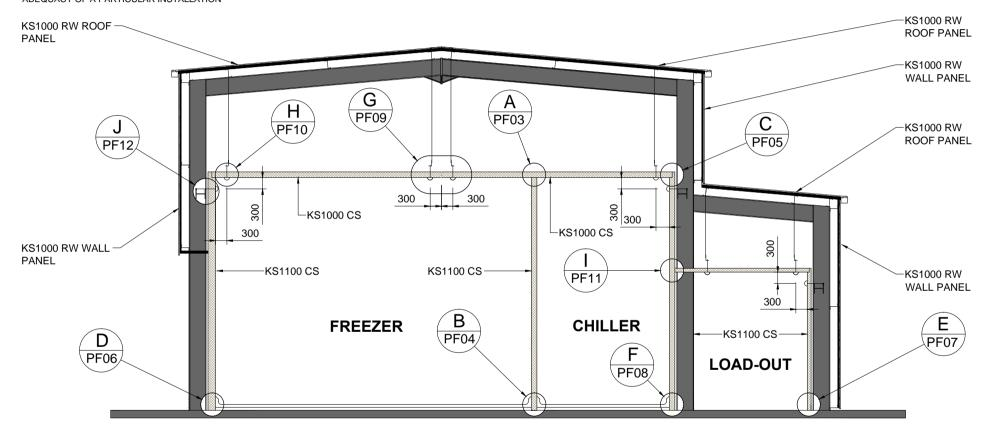


#### NOTES:

FOR INFORMATION ON KS1000 RW ROOF AND WALL PRODUCTS PLEASE CONTACT SALES ON 02 8889 3000

#### NOTES:

ENGINEERING ASSESSMENT IS REQUIRED TO ENSURE STRUCTURAL ADEQUACY OF A PARTICULAR INSTALLATION



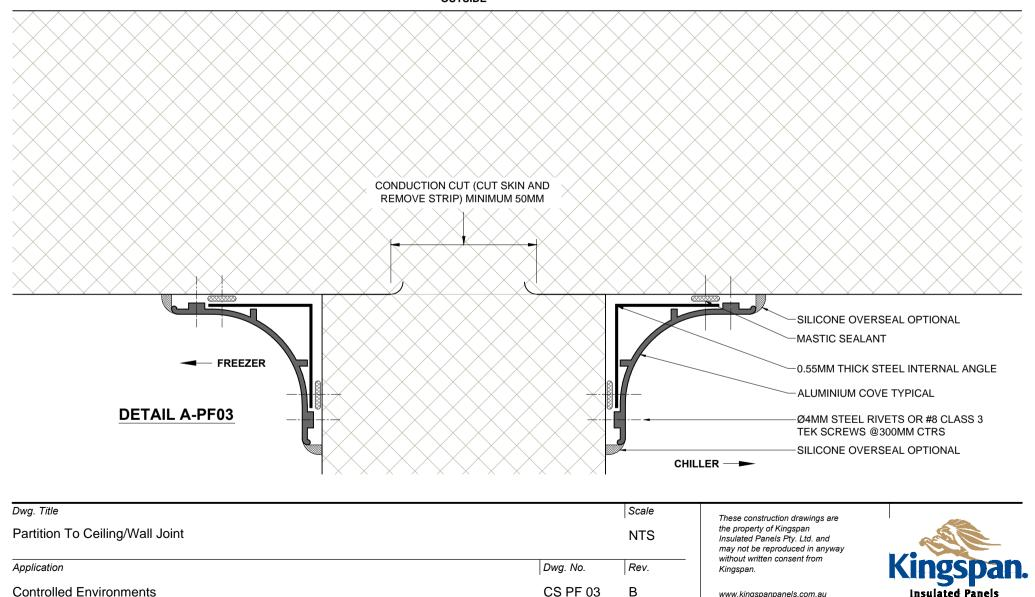
Dwg. Title		Scale
Typical Section Through an Energy Efficient Cold Store		NTS
Application	Dwg. No.	Rev.
Controlled Environments	CS PF 02	В



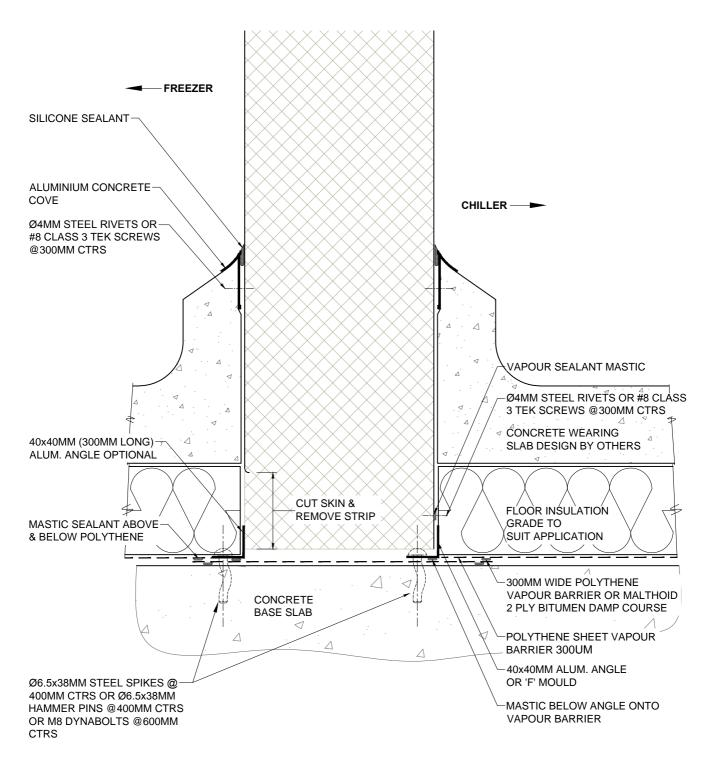


Insulated Panels







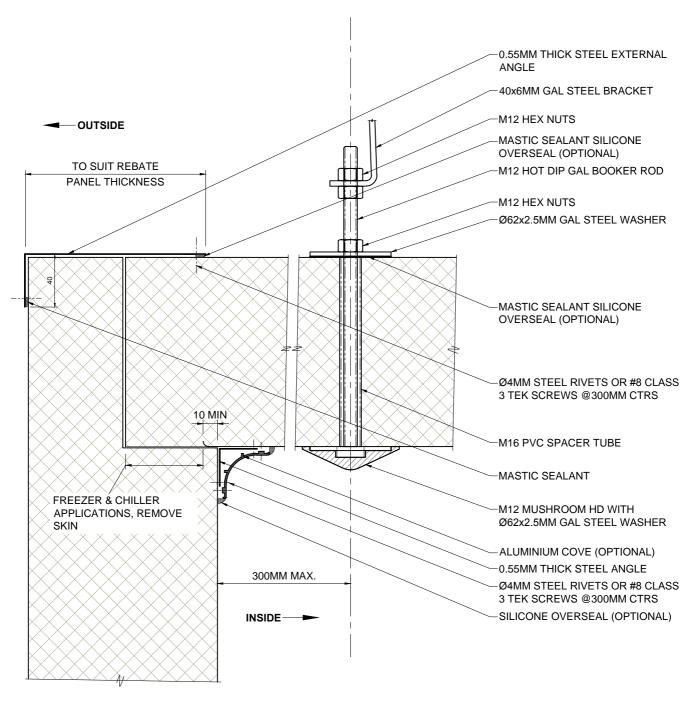


#### **DETAIL B-PF04**

Dwg. Title		Scale
Partition Wall To Floor Joint - Insulated Floor		NTS
Application	Rev.	
Chiller/Freezer Application	CS PF 04	В





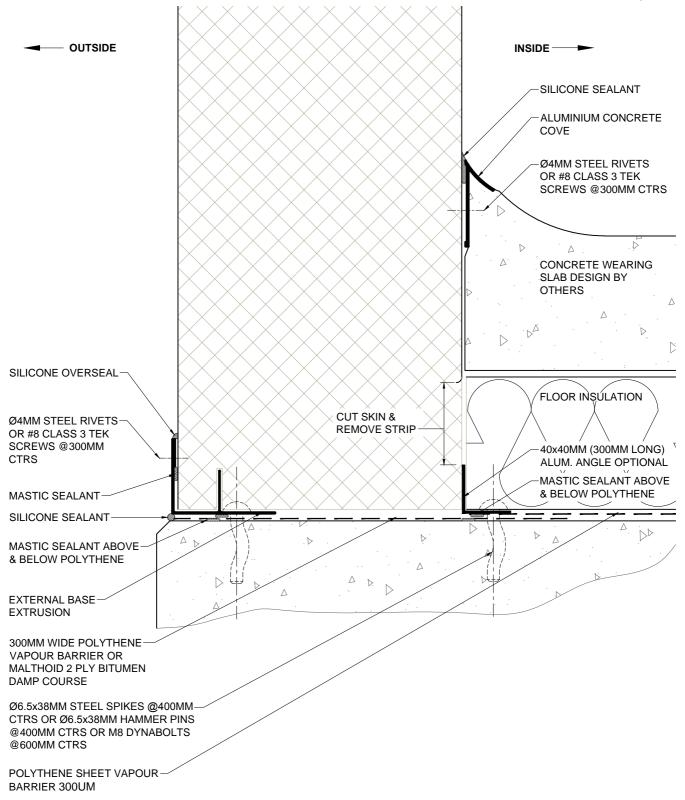


**DETAIL C-PF05** 

Dwg. Title		Scale
Wall To Ceiling Joint		NTS
Application	Dwg. No.	Rev.
Chiller/Freezer Option	CS PF 05	D





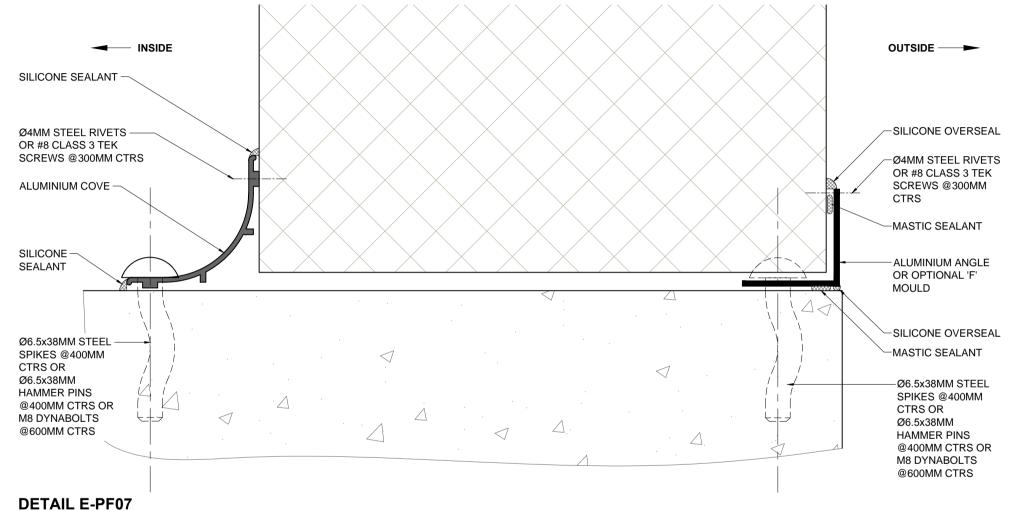


#### **DETAIL D-PF06**

Dwg. Title		Scale
Wall To Insulated Floor Joint		NTS
Application	Dwg. No.	Rev.
Chiller/Freezer Application	CS PF 06	В





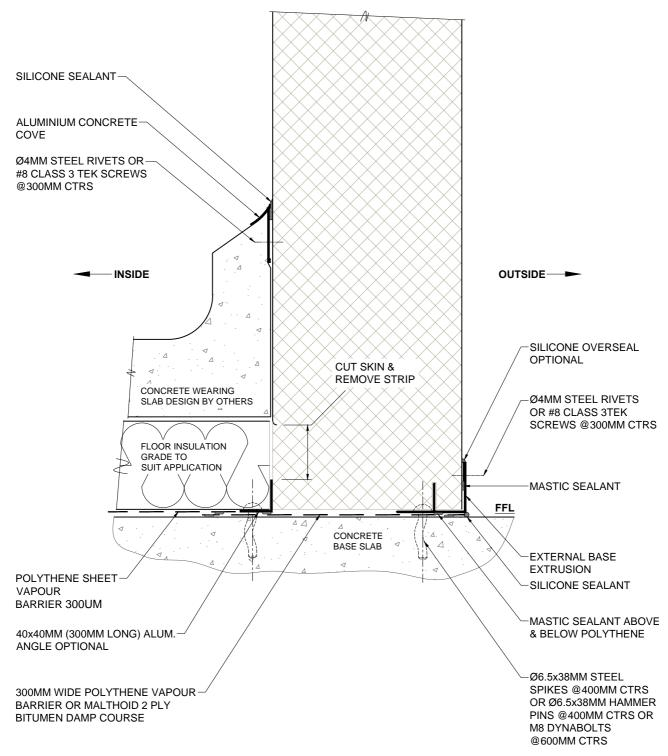


Dwg. Title		Scale
Wall To Non-Insulated Floor Joint		NTS
Application	Dwg. No.	Rev.
Chiller/Freezer Application	CS PF 07	В

These construction drawings are the property of Kingspan Insulated Panels Pty. Ltd. and may not be reproduced in anyway without written consent from Kingspan.

Kingspan.
Insulated Panels



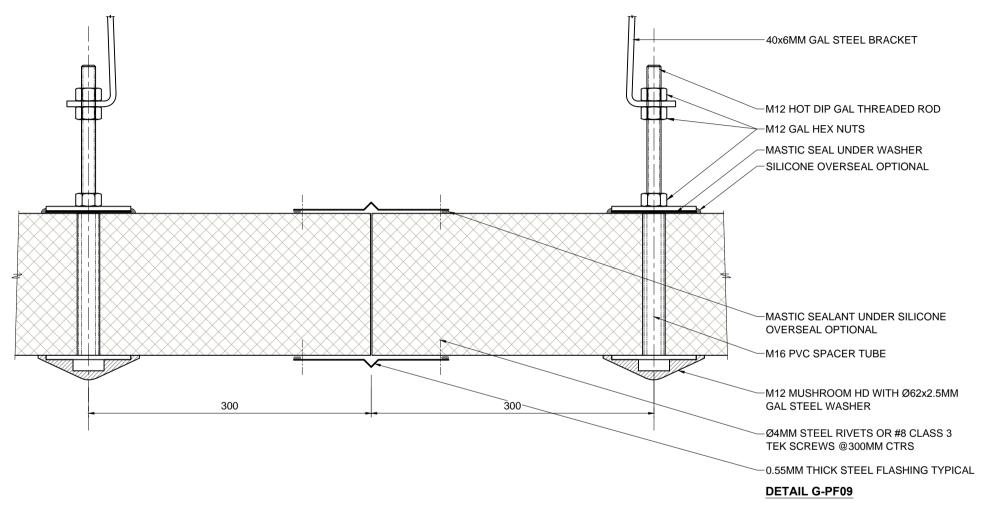


#### **DETAIL F-PF08**

Dwg. Title		Scale
Wall To Insulated Floor Joint		NTS
Application	Dwg. No.	Rev.
Chiller/Freezer Application	CS PF 08	В





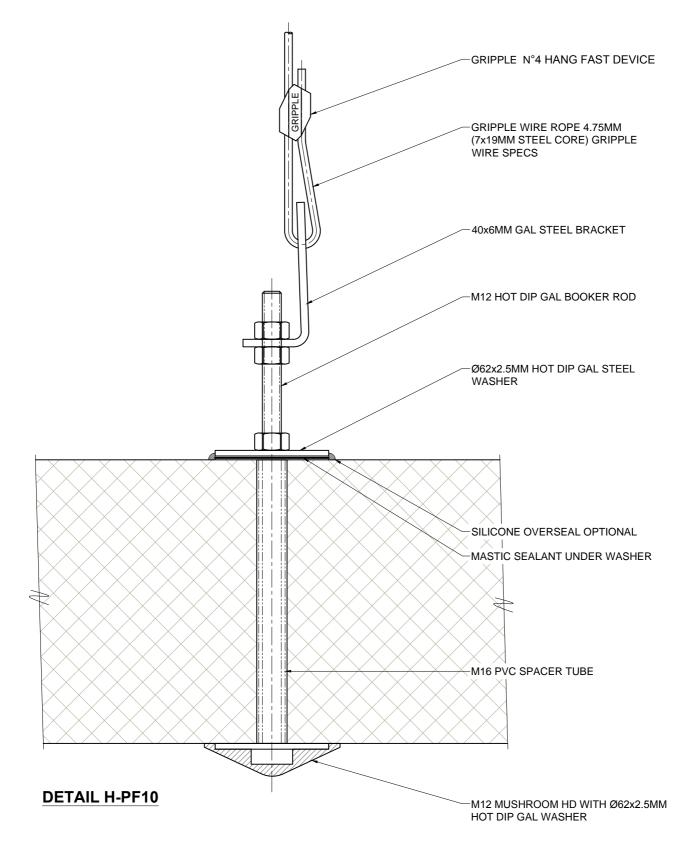


Dwg. Title		Scale
End Ceiling Suspension		NTS
	Dwg. No.	Rev.
Chiller/Freezer & Clean Store Application	CS PF 09	В

These construction drawings are the property of Kingspan Insulated Panels Pty. Ltd. and may not be reproduced in anyway without written consent from Kingspan.



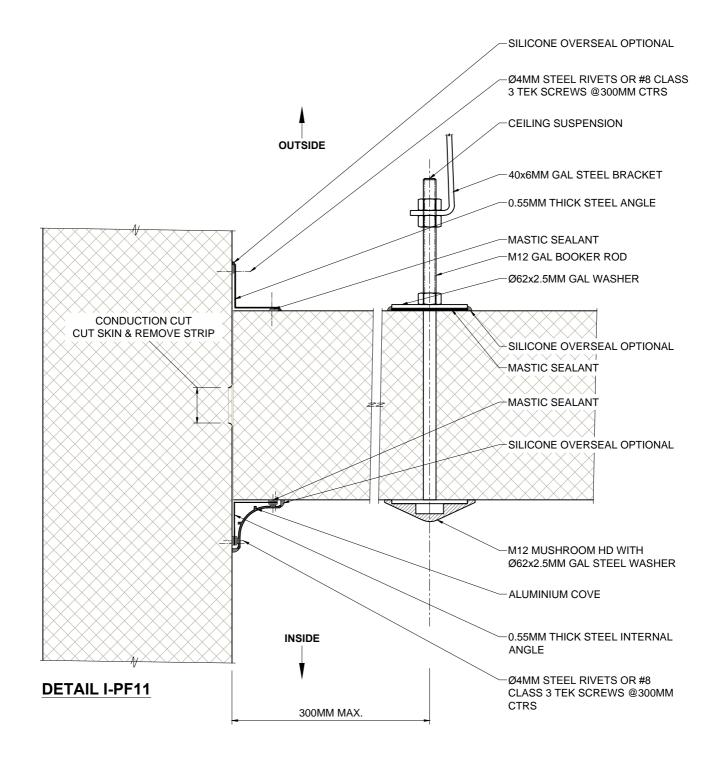




Dwg. Title		Scale
Intermediate Ceiling Suspension		NTS
Application	Dwg. No.	Rev.
Chiller/Freezer Application	CS PF 10	В



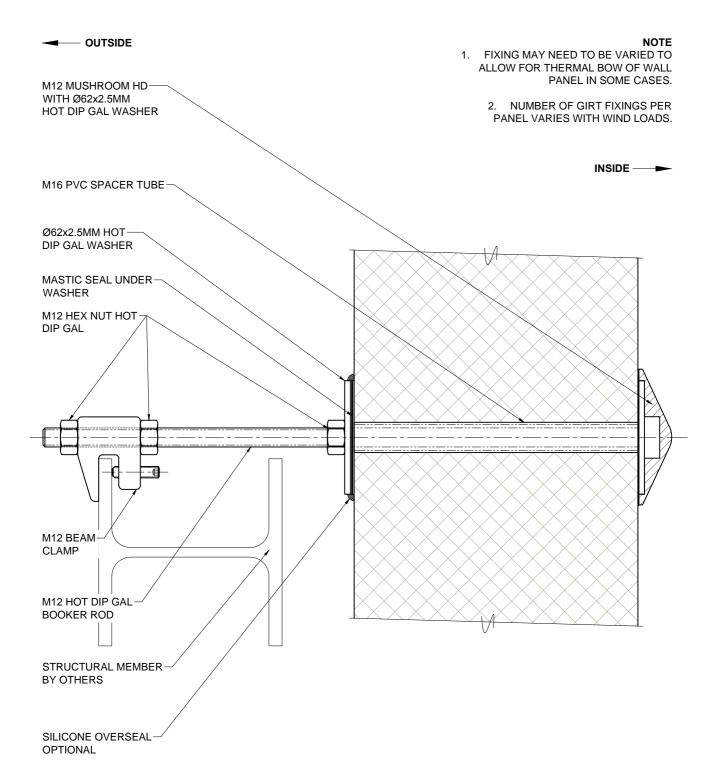




Dwg. Title		Scale
Ceiling Suspension		NTS
Application	Dwg. No.	Rev.
Chiller/Freezer Application	CS PF 11	В





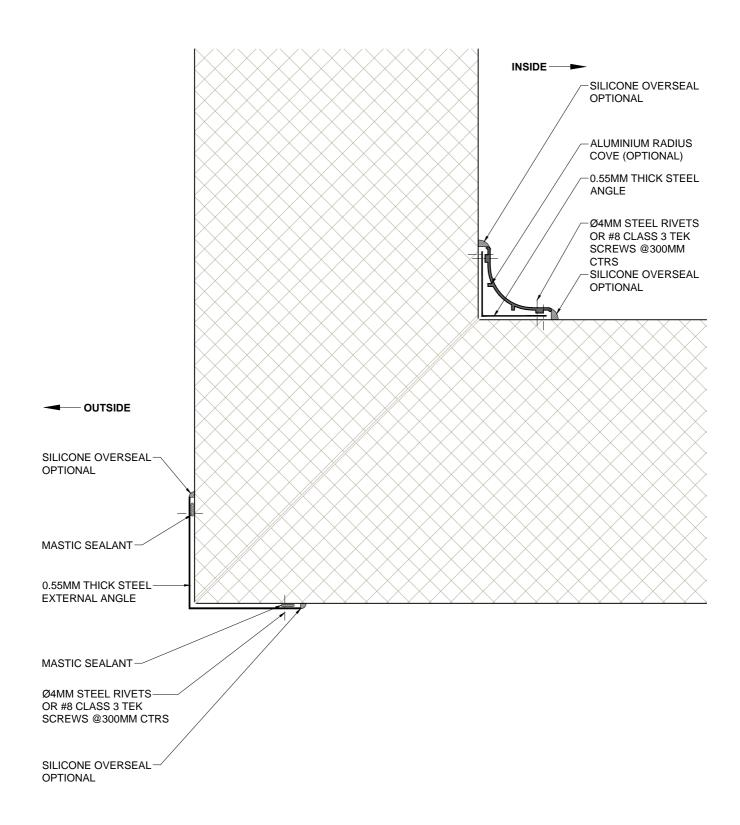


#### **DETAIL J-PF12**

Dwg. Title		Scale
Intermediate Support Detail for External Walls		NTS
Application	Dwg. No.	Rev.
Chiller/Freezer	CS PF 12	В



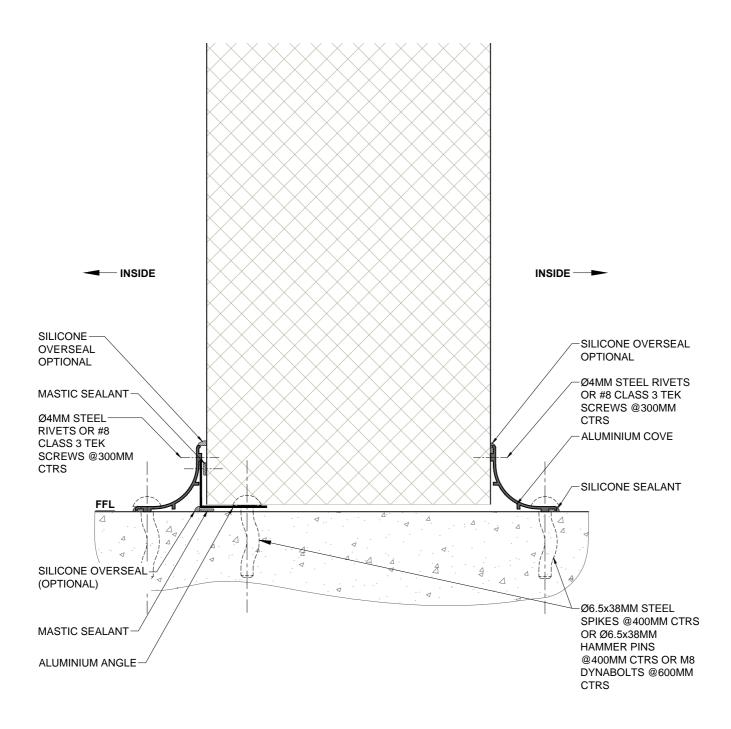




Dwg. Title		Scale
Wall To Wall Joint - Plan Section	n	NTS
Application	Dwg. No.	Rev.
Chiller/Freezer	CS PF 13	В



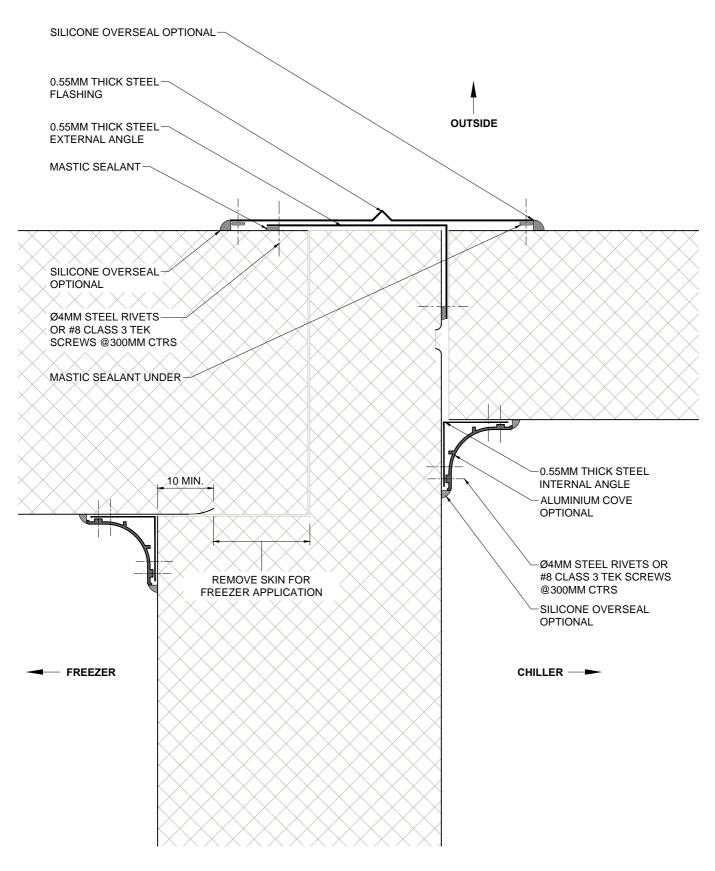




Dwg. Title		Scale	
Partition Wall To Non-Insulated Floor Joint		NTS	
Application	Dwg. No.	Rev.	
Chiller/Freezer	CS PF 14	В	



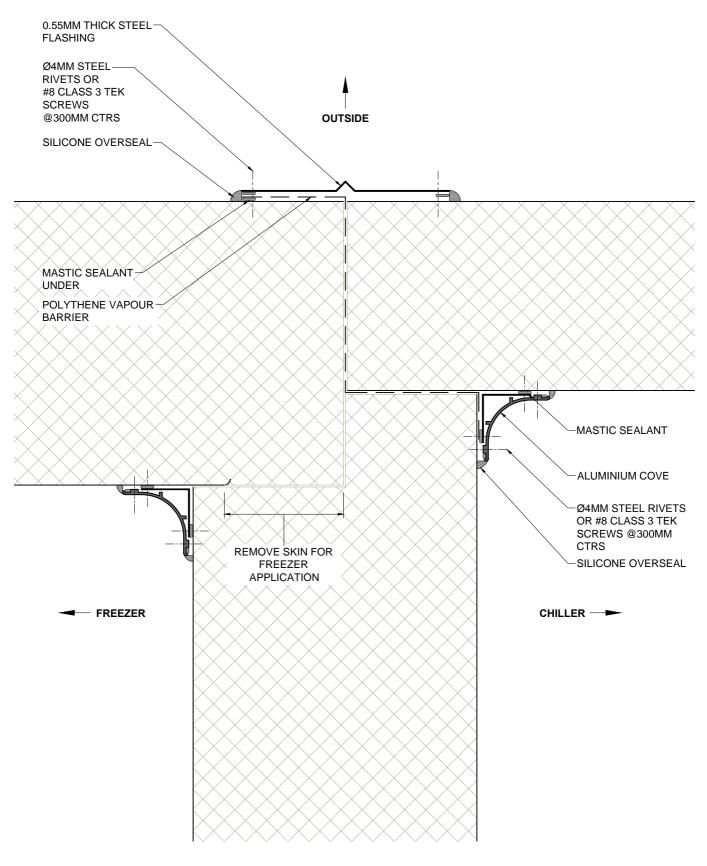




Dwg. Title		Scale
Dual Temperature Ceiling Detail	A - Partition Wall	NTS
	Dwg. No.	Rev.
Chiller/Freezer	CS PF 15	В



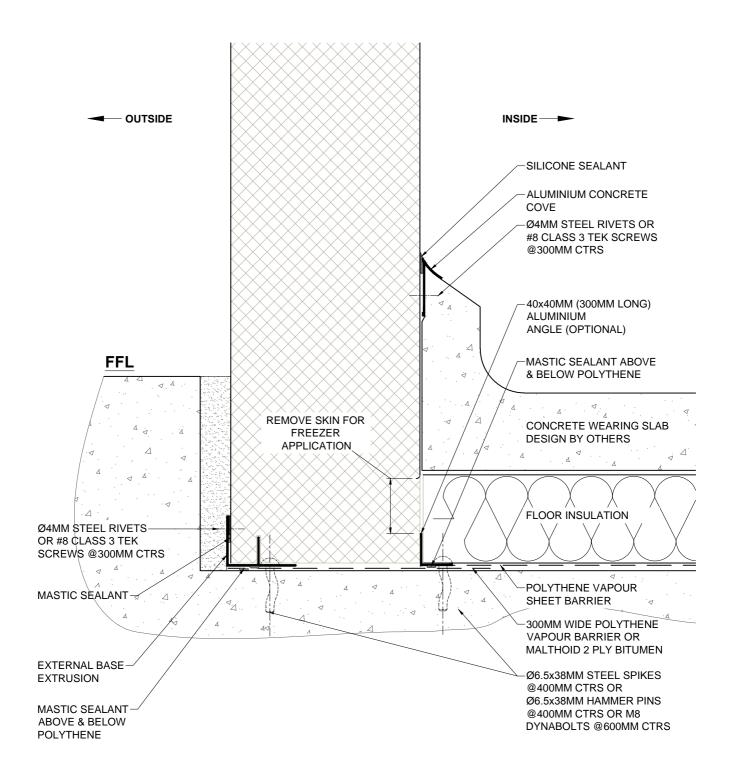




Dwg. Title		Scale
Dual Temperature Ceiling Detail B	- Partition Wall	NTS
Application	Dwg. No.	Rev.
Chiller/Freezer	CS PF 16	В







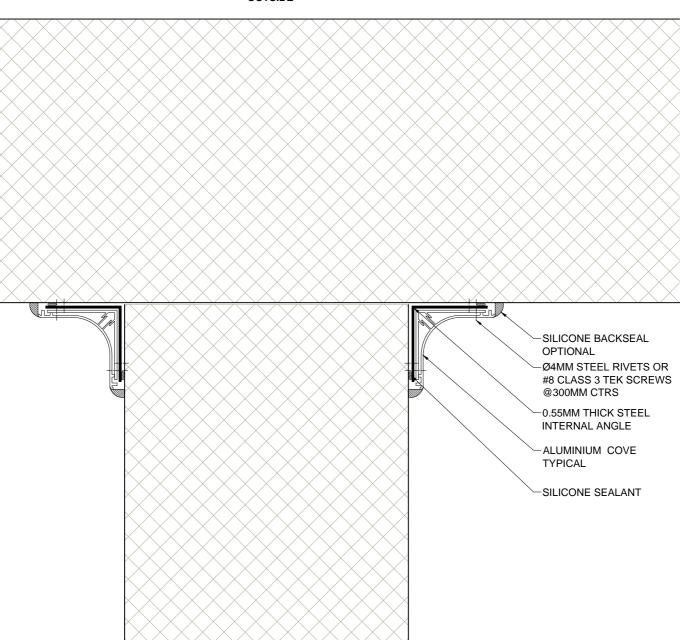
Dwg. Title		Scale	
Wall To Insulated Floor Joint - Alternative B		NTS	
Application	Dwg. No.	Rev.	
Chiller/Freezer	CS PF 17	В	

These construction drawings are the property of Kingspan Insulated Panels Pty. Ltd. and may not be reproduced in anyway without written consent from Kingspan.





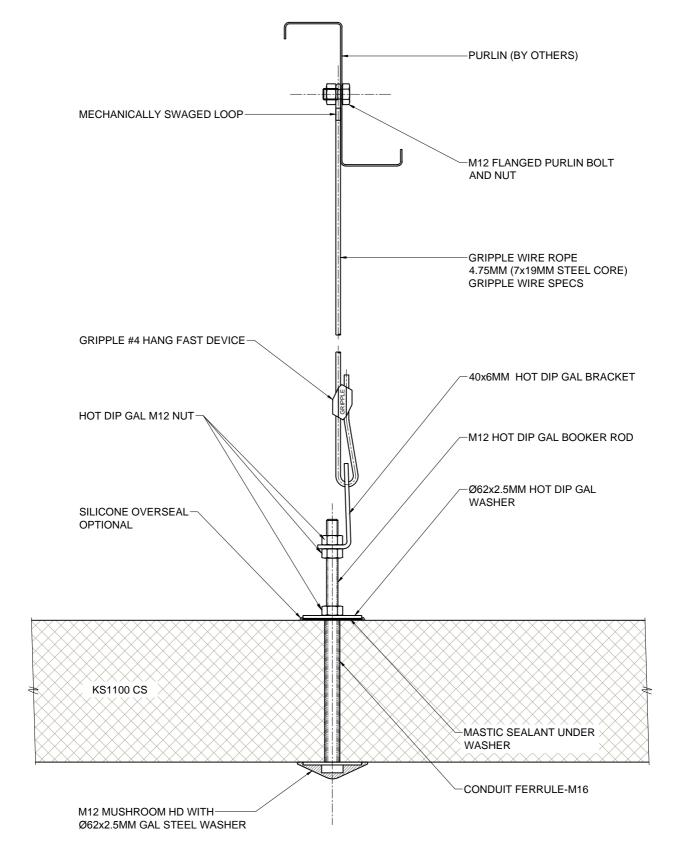




Dwg. Title		Scale
Partition To Wall/Ceiling Joint		NTS
Application	Dwg. No.	Rev.
Chiller/Freezer	CS PF 18	В



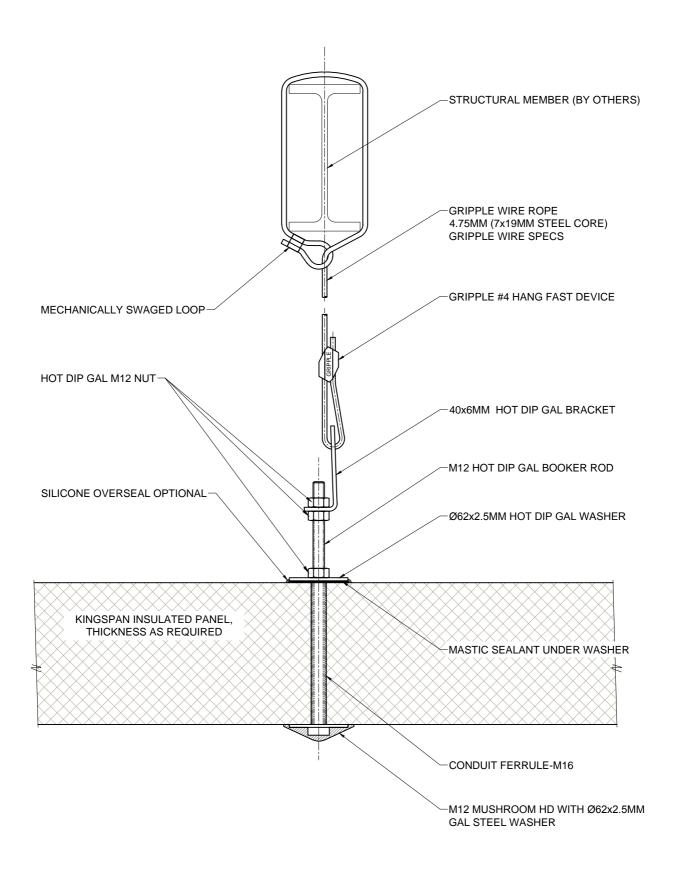




Dwg. Title		Scale
Ceiling Suspension - Option 1		NTS
Application	Dwg. No.	Rev.
Chiller/Freezer	CS PF 19	В



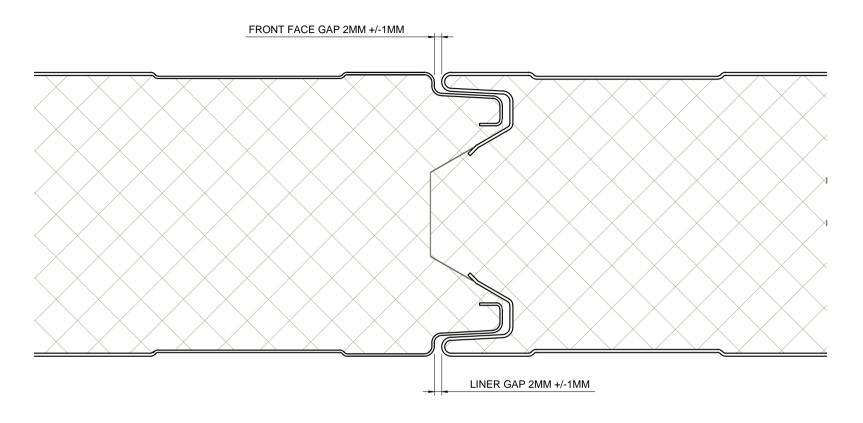




Dwg. Title		Scale
Ceiling Suspension - Option 2		NTS
Application	Dwg. No.	Rev.
Chiller/Freezer	CS PF 20	В







#### NOTES:

ENGINEERING ASSESSMENT IS REQUIRED TO ENSURE STRUCTURAL ADEQUACY OF A PARTICULAR INSTALLATION

Dwg. Title		Scale
Joint Assembly Detail		NTS
Application	Dwg. No.	Rev.
Chiller/Freezer	CS PF 21	В

These construction drawings are the property of Kingspan Insulated Panels Pty. Ltd. and may not be reproduced in anyway without written consent from Kingspan.

